NORTH DAKOTA GAME AND FISH DEPARTMENT HEADQUARTERS OFFICE:

100 North Bismarck Expressway Bismarck, ND 58501 (701) 328-6300

DEVILS LAKE OFFICE:

7928 45th Street NE Devils Lake, ND 58301 (701) 662-3617

DICKINSON OFFICE:

225 30th Avenue SW Dickinson, ND 58601 (701) 227-7431

LONETREE WMA:

Headquarters 1851 23rd Avenue NE Harvey, ND 58341 (701) 324-2211

RIVERDALE OFFICE:

406 Dakota Avenue Riverdale, ND 58565 (701) 654-7475

JAMESTOWN OFFICE:

3320 East Lakeside Road Jamestown, ND 58402 (701) 253-6480

WILLISTON OFFICE:

13932 West Front Street Williston, ND 58801 (701) 774-4320



gf.nd.gov Email: ndgf@nd.gov (701) 328-6300

NORTH DAKOTA GAME AND FISH DEPARTMENT

The NDGFD receives Federal financial assistance from the US Fish and Wildlife Service. In accordance with Title VI of the Civil Rights Act of 1964, Section 504 of the Rehabilitation Act of 1973, Title II of the Americans with Disabilities Act of 1990, the Age Discrimination Act of 1975, and Title IX of the Education Amendments of 1972, the NDGFD joins the US Department of the Interior and its Bureaus in prohibiting discrimination on the basis of race, color, national origin, age, disability, sex (in education programs or activities) and also religion for the NDGFD. If you believe you have been discriminated against in any program, activity, or facility as described above, or you desire further information, please write to: ND Game and Fish Department, Attn: Chief Administrative Services, 100 N. Bismarck Expressway, Bismarck, ND 58501-5095 or to: U.S. Fish and Wildlife Service, Attn: Civil Rights Coordinator, 4401 N. Fairfax Drive, Mail Stop: MBSP-4020, Arlington, Virginia 22203. The TTY/TTD (Relay ND) number for the hearing or speech impaired is 1-800-366-6888.

OTHER ND STATE AGENCY CONTACT NUMBERS: ND STATE HEALTH DEPARTMENT (701) 328-2378 or (800) 472-2180

ND BOARD OF ANIMAL HEALTH (800) 242-7535




TABLE OF CONTENTS

Symbols	1
Ánthrax	2
Black Spot	4
Chronic Wasting Disease (CWD)	6
Diphyllobothriasis (Broad Fish Tapeworm)	8
Epizootic Hemorrhagic Disease (EHD)	. 10
Fish Roundworm (Anisakiasis)	. 12
Giant Liver Fluke	. 14
Hydatid Disease	. 16
Leptospirosis	. 18
Lymphocystis	. 20
Moose Measles	. 22
Orf (Contagious Ecthyma)	. 24
Papillomas (Warts)	. 26
Plague	
Rabies	
Raccoon Roundworm (Baylisascaris Procyonis)	
Ringworm	. 34
Sandy Flesh (Myofibrogranuloma)	. 36
Sarcocystis (Rice Breast)	
Sarcoptic Mange	40
Seroma (Hydrocyst)	42
Trichinellosis	
Tuberculosis	. 46
Tularemia	
Ten Top Tips	. 50
Safe Field Dressing	
Food-Borne Diseases	
Insect-Borne Diseases	. 56
Water-Borne Diseases	. 58
Additional Diseases	60
Notes/Rulers	
Indexes 63, 64,	65

COVER PHOTO: CHRIS GRONDAHI

ACKNOWLEDGMENTS

For many years The North Dakota Game and Fish Department discussed putting together a brochure on wildlife diseases for use by anglers, hunters and trappers. Recently it was discovered that the just such a brochure had been produced by the provinces of western Canada. When asked, those responsible for producing the Canadian publication graciously allowed The North Dakota Game and Fish Department to use much of their work for this brochure. Credit for the original idea goes to many but especially to Dr.'s Gary Wobeser and Brett Elkin. Dr. Tyler Stitt, DVM-MHP&TM, with the Centre for Coastal Health and Canadian Cooperative Wildlife Health Centre, was the contractedoriginal primary source for research and design, with contributions by Dr. Helen Schwantje, DVM, with the then British Columbia BC Ministry of Natural Resources Operations Environment. The original copyright for the publication is held by the British Columbia BC Ministry of Environment. Additions and modification made for use in North Dakota were provided by Chris Grondahl, Dr. Dan Grove, Dr. Bill Jensen, and Connie Schiff with The North Dakota Game and Fish Department.

Can I still use the animal?



YES - JUST DOESN'T LOOK NICE

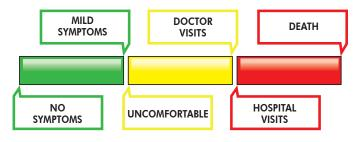


YES - TAKE SAFETY **PRECAUTIONS**



NO - CONTACT AGENCIES LISTED ON BACK COVER

How bad can it get?



Safety Symbols





WEAR **GLOVES**



WEAR MASK







SAFE FOR PETS:









YES



1

ANTHRAX



Commonly infected wildlife



Is this animal infected?

- Living animals may be slow, weak, disoriented and dead within hours to days
- Dead animals bloat and decompose quickly
- There may be a bloody discharge from the mouth, nose and anus



Can I get it?

- YES
 - Through cuts, open sores and scratches
 - Inhaling spores from contaminated materials, such as dust and grass
 - Eating undercooked meat

How bad can it get?



- Animals suspected of having anthrax:
 - DO NOT TOUCH or EAT!
 - Wear a proper filter mask
 - Contact The North Dakota Game and Fish Department, State Department of Health, or the ND Board of Animal Health (numbers listed on back cover)





Symptoms in humans

- Cutaneous (skin) anthrax:
 - Most common type of anthrax infection in people
 - Small painless sore blister
 - Ulcer with a black center
- Inhalation (lungs) anthrax:
 - Fever, sore throat, general ill-feeling
 - Cough, shortness of breath, chest pain
 - Breathing difficulties, death
- Gastrointestinal (digestive) anthrax:
 - Fever, loss of appetite, vomiting, diarrhea, stomach pain

Safe for pets?

NO! Carcasses should not be opened or cut into



What causes it?

- Toxins from the bacteria Bacillus anthracis
- Anthrax has been reported in plains bison from the prairies

BLACK SPOT



Commonly infected wildlife



- **⇒** Is this animal infected?
 - Black spot disease appears as small, round, black cysts. Spots are commonly seen in skin of infected fish, but can also be embedded in flesh



- Can I get it?
 - NO
 - Black spot is not known to infect humans
- ⇒ How bad can it get?



Trim away infested tissue and cook thoroughly before eating

Symptoms in humans

None known

Safe for pets?

- Yes
 - Remove infected tissue and cook thoroughly



What causes it?

 A larvae trematodes causes this disease. Trematodes are parasitic flatworms that have suckers and hooks to attach themselves to host tissues

CHRONIC WASTING DISEASE (CWD)



Commonly infected wildlife



Is this animal infected?

- CWD is a slow-progressing disease
- Animals can appear healthy for many years before they show symptoms:
 - Lack of coordination and paralysis
 - Excess salivation, difficulty swallowing, unusual behavior and weight loss



Can I get it?

 No evidence at the present time that humans can get CWD

⇒ How bad can it get?



As of 2011, CWD has NOT been found to infect humans

- Animals that have CWD should not be eaten
- Avoid eating brain and spinal cord from any cervid that has not been tested for CWD
- CWD has been found in deer in Unit 3F2 in southwestern North Dakota
- All emaciated deer, moose and elk should be tested for CWD
 - Contact The North Dakota Game and Fish Department at (701) 328-6300

Symptoms in humans

• CWD is not known to infect people

Safe for pets?

 Animals that have CWD should NOT be fed to pets



What causes it?

- An abnormal protein called a prion
- Other prion diseases include:
 - BSE (or Mad Cow Disease) in cattle
 - CJD (Creutzfeldt-Jakob Disease) in people
 - Scrapie in sheep

DIPHYLLOBOTHRIASIS

(Broad Fish Tapeworm)



Commonly infected wildlife



⇒ Is this animal infected?

- Many species of freshwater fish and salmon can be infected
- Affected animals have worms that may be coiled in muscles, or in cysts within internal organs
- Worms vary in length (from 1/8"-1/2")



⇒ Can I get it?

- YES
 - By consuming raw or undercooked fish
 - People can develop mature tapeworms in their intestines

⇒ How bad can it get?



Medications can kill and remove the worms.

- Kill the worms!
 - Cook fish to 165°F for 5 minutes or
 - Freeze at 0°F for 24 hours





Symptoms in humans

- Most people have no or mild symptoms:
 - Fatigue
- Weight loss Vomiting
- Diarrhea Dizziness
- Itchy anus
- Massive infection may cause:
 - Numbness of extremities
- Additional symptoms may include:
 - Loss of appetite
 Weakness

Paleness

- Confusion
- Shortness of breath

Safe for pets?

- **NOT RAW!**
 - Cook or freeze first
 - These worms can survive and grow in dog intestines



What causes it?

- A tapeworm called Diphyllobothrium
- Commonly known as broad fish tapeworm
- It can grow to 30 feet in length in human intestines

EPIZOOTIC HEMORRHAGIC DISEASE (EHD)



⇒ Commonly infected wildlife



Is this animal infected?

- Infection is seasonal and occurs if the right weather conditions are present for biting flies in the genus Culicoides to reproduce
- Groups of dead deer may be found in late summer or early fall near water sources with no apparent signs
- Clinical signs in deer are variable



⇒ Can I get it?

- NO
 - Epizootic Hemorrhagic Disease is not known to cause disease in people
- How bad can it get?



- The viruses that cause EHD do not infect people
- There is no risk from handling or eating meat from infected deer
- Secondary bacterial infections that may develop in sick deer may make the meat unsuitable for consumption
- Caution should always be taken when handling any sick or dead animal as the animal may have a disease that may be zoonotic (a disease that humans can get from animals)
- If multiple dead deer are encountered in a given area, contact The North Dakota Game and Fish Department at (701) 328-6300

Symptoms in humans

None

Safe for pets?

- Yes
 - Meat is generally safe for pets to consume if no secondary bacterial infections are present

What causes it?

 In North America there are two types of orbiviruses (Reoviridae) that cause EHD. There are two subtypes of epizootic hemorrhagic disease virus (EHDV 1 and 2) and five subtypes of bluetongue virus (BTV 2, 10, 11, 13 and 17)



FISH ROUNDWORM (Anisakiasis)



Commonly infected wildlife



- Is this animal infected?
 - Infected fish have worms that are:
 - Often free in the fish's body cavity
 - 1/16"-1/8" long, less than 1/2" wide
 - White in color
 - Often in a coil shape



- ⇒ Can I get it?
 - YES
 - By consuming raw or undercooked fish

Caution: some people may develop allergic reactions after eating these worms

⇒ How bad can it get?



Beware: May require medical attention.

- Gut and process fish immediately to stop worms from moving into the muscle
- Kill worms in the muscle:
 - Cook fish to 165°F for 10 minutes, or
 - Freeze at -15°F for seven days, especially when the fish will be prepared for sushi





Symptoms in humans

- Occur within hours of eating infected fish
 - Severe stomach pain
 - Nausea and vomiting
- Worms may enter the intestine 1-2 weeks after infection
 - Surgical removal may be necessary if worms burrow into the intestinal wall
 - Worms are occasionally coughed up
- Seek medical advice if you become ill after eating raw or undercooked fish

Safe for pets?

- Yes, if the fish is well cooked
- Worms cannot survive in pets for long



What causes it?

- A roundworm called Anisakis simplex
- Commonly known as herring worm

GIANT LIVER FLUKE



⊃ Commonly infected wildlife



- ⇒ Is this animal infected?
 - Animals rarely show external signs
 - Livers may by swollen and lumpy (see photo)
 - Purple-gray, flat, oval-shaped worms (fluke) may be seen in the liver
 - Worms vary in size from 1/2"-1-1/4" wide and 1-1/4"-3-1/4" long
 - Some reports claim up to 4 inches long



- ⇒ Can I get it?
 - NO
 - Liver flukes do NOT affect the meat
- ⇒ How bad can it get?



- The meat of infected animals can be eaten, BUT
 - Discard infected liver
 - Infected liver is unappetizing

Symptoms in humans

• None – people are not at risk

Safe for pets?

Yes



What causes it?

A flatworm (fluke) called Fascioloides magna

HYDATID DISEASE



Commonly infected wildlife



⇒ Is this animal infected?

- Adult worms live and grow in infected dog and wild canine (wolf and coyote) intestines
- Infected cervids often have large fluidfilled cysts in lungs or liver – these cysts are NOT infectious to people



⇒ Can I get it?

YES

- Dogs and wild canines eat cysts of cervid lungs and liver, and worms mature
- The worms release eggs in dog and wild canine feces, and eggs stick to their fur
- The shed eggs can infect people

⇒ How bad can it get?



Gets worse with time and depends on organ affected.

- When handling live canines, their feces, pelts or carcasses:
 - Wear disposable gloves
 - Practice good hygiene
 - WASH YOUR HANDS!
 - Disinfect your work space

Symptoms in humans

- Severity of symptoms depends on if and where the juvenile worms form cysts:
 - Brain death
 - Lungs breathing difficulties
 - Abdomen liver damage
- Consult your doctor if you have health concerns after handling wolf or coyote carcasses

Safe for pets?

- NO
 - Cysts found in cervids can infect pet dogs
 - Once infected, pet dogs can be a source of infection to you and your family

DO NOT ALLOW dogs access to lungs and liver from cervids

What causes it?

The tapeworms Echinococcus granulosus and Echinococcus multilocularis





LEPTOSPIROSIS



Commonly infected wildlife



Is this animal infected?

- Infection is considered uncommon
- Most infected animals have no symptoms



⇒ Can I get it?

- YES
 - Contact with:
 - Urine or tissues of infected animals
 - Water, soil or vegetation contaminated by infected urine
 - Consumption of:
 - Food or drinking water contaminated by infected urine
- ⇒ How bad can it get?



Can be fatal if not treated immediately.

- When handling rodents (including beavers) and raccoons:
 - Wear disposable gloves
 - Wash your hands afterward
- Clean cuts or wounds with soap and warm water
- Wear boots when wading in water

Symptoms in humans

- Most people will not have symptoms
- If symptoms do occur, they can include:
 - High fever, severe headache, chills, muscle aches and vomiting
- Other symptoms can include:
 - Jaundice (yellow skin and eyes)
 - Red eyes
 - Abdominal pain, diarrhea, rash
- If untreated, symptoms can include:
 - Kidney damage, liver failure, breathing problems, headache, stiff neck
- Fatalities are rare

Safe for pets?

- In severe cases, pets can die from leptospirosis
- Pets can also transfer the bacteria to humans
- Talk to your veterinarian about vaccines

What causes it?

Bacteria called Leptospira



LYMPHOCYSTIS



Commonly infected wildlife



Is this animal infected?

 Fish infected by this virus exhibit cauliflower-like growths on skin, fins and occasionally gills



Can I get it?

- NO
 - The disease poses no known health hazards to humans

⇒ How bad can it get?



Humans are not at risk for lymphocystis.

- Protect myself and others
 - Consume fish fillets like any other by properly cleaning, preparing and cooking
- Symptoms in humans
 - None people are not at risk
- Safe for pets?
 - Yes
 - No known health risk



What causes it?

• A virus called lymphocystivirus

MOOSE MEASLES



Commonly infected wildlife



⇒ Is this animal infected?

- Adult worms live and grow in the intestines of infected carnivores
- Infected herbivores will have small white cysts, usually in muscle and connective tissue
- Animal may have few or many cysts



⇒ Can I get it?

- NO
 - The cysts contain juvenile worms that do
 NOT infect people
- ⇒ How bad can it get?



- The meat of infected animals can be eaten
- Cysts can be trimmed out or killed by:
 - Normal cooking temperatures or freezing
- Cysts can look unappetizing
 - Affected meat may be more acceptable if processed as ground meat



None – people are not at risk

Safe for pets?

- NOT RAW!
 - Cysts in fresh, unfrozen meat can infect pet dogs
 - Freeze meat to kill cysts

What causes it?

• The tapeworm Taenia ovis krabbei









ORF (Contagious Ecthyma)



Commonly infected wildlife



⇒ Is this animal infected?

- Infected animals have obvious single or multiple crusty lumps, usually on their lips
- Young animals are more likely to be affected and may have difficulty nursing
- Lesions can also occur on:
 - Face Inside mouth
 - Udder Above hooves



⇒ Can I get it?

- YES
 - By contacting affected skin, especially if you have cuts on your skin
- ⇒ How bad can it get?



May require medical attention and treatment.

- Wear disposable gloves
- Practice good hygiene
 - Wash your hands
 - Wash your clothes
- Trim away affected tissue
- Avoid contact between affected tissue and edible meat

Symptoms in humans

- Red skin lesion(s) on hands, arms or face
- Swollen, painful lymph nodes
- Mild fever
- Consult with your doctor for proper diagnosis and treatment
- Skin lesions usually go away within six weeks without scarring

Safe for pets?

Yes

What causes it?

 A parapox virus that infects both wild and domestic sheep and goats







PAPILLOMAS (Warts)



Commonly infected wildlife



⇒ Is this animal infected?

- Infected animals have hairless growths on their skin
- These growths are:
 - Variable in color, texture, number and size (from a dime to a baseball)
 - Often found around eyes and neck, but may also be on the body or legs



⇒ Can I get it?

- NO
 - People cannot get this type of wart

⇒ How bad can it get?



- Trim away infected tissue it is unappetizing and should not be eaten
 - Once infected tissue has been trimmed away, meat can be cooked and eaten

Symptoms in humans

• None – people are not at risk

Safe for pets?

- Yes
 - After trimming away infected tissue



• A virus in the Papillomavirus group



PLAGUE



Commonly infected wildlife



Is this animal infected?

- Disease outbreaks in wildlife are rare
- Signs during outbreaks in rodents include:
 - Swollen and/or rotting lymph nodes
 - Multiple red spots on skin/organs



⇒ Can I get it?

YES

- Being bitten by an infected rodent flea
- Contact with abscesses on infected animals
- Through bites and scratches
- Inhaling infectious airborne droplets (rare)

⇒ How bad can it get?



Human infections are rare but can be severe.

- Avoid rodents
- Prevent flea bites by wearing:
 - Long sleeved clothing and disposable gloves
- Do not consume infected animals
- Wear a proper filter mask
- Wash puncture wounds and scratches with soap and warm water



- Bubonic form (flea bite)
- Bubonic form (flea bite)

 Fever and general illness

 Swollen/painful/hot lymph nodes

 Tissue swelling around flea bite
 Septicemic (in blood) or pneumonic (in lungs) form

 Fever and signs of shock

 Breathing problems, including cough

 Excessive bleeding

 Death

 If you show symptoms, seek medical attention Septicemic (in blood) or pneumonic (in lungs)

Safe for pets?

NO

- Carnivores may be infected when they eat infected tissues
- Once infected, pets can potentially cause illness to humans

What causes it?

- Bacteria called Yersinia pestis
 - It is primarily a flea-transmitted disease









RABIES

DANGER

Commonly infected wildlife





Is this animal infected?

- Rabies can occur in any mammal, e.g., bats and skunks
- Infected animals may be found dead, are weak, or show unusual behavior
 - Behavior changes are not always obvious



⇒ Can I get it?

YES

- From the bite or scratch of an infected animal
- From saliva of infected animals that touches your eyes, nose, mouth, or skin wounds

⇒ How bad can it get?



Rabies is serious. Seek treatment as soon as possible if bitten by a wild animal.

 Any animal that shows unusual behavior should not be approached



- DO NOT TOUCH!
- Contact The North Dakota Game and Fish Department or State Department of Health (numbers listed on back cover)

Symptoms in humans

- RABIES IS FATAL once symptoms appear
- Rabies can be prevented if treatment is given before symptoms appear
- Symptoms can take a long time to develop and may include:
 - Pain, tingling or itching near exposure site

IF BITTEN OR SCRATCHED BY A WILD ANIMAL:

- Clean and flush wound with soap and warm water
 Seek medical attention immediately
- Report bites according to state and local guidelines

Safe for pets?

- NO
 - Talk to your veterinarian about vaccines



What causes it?

- A virus of the family Rhabdoviridae
- Rabies testing requires brain tissue avoid head shots to kill suspect animals

RACCOON ROUNDWORM



(Baylisascaris procyonis)

Commonly infected wildlife







⇒ Is this animal infected?

- This roundworm infects a high percentage of raccoons throughout North America.
- Infected raccoons often appear normal with no outward sign of infection
- The adult stage lives in the raccoon's intestine. Eggs are shed though feces
- Few other parasites are as indiscriminate in causing neurologic disease in wild, zoo, and domestic animals as well as human beings

Can I get it?

- YES
 - The worm releases eggs that are shed into the feces, and eggs stick to the fur.
 - Shed eggs can infect people

⇒ How bad can it get?



Raccoon roundworm is serious. This disease can be fatal.

- When handling live raccoons, their feces, pelts or carcasses:
 - Wear disposable gloves
 - Practice good hygiene
 - WASH YOUR HANDS!
 - Disinfect your work space

Symptoms in humans

- Severity of symptoms depends on number of eggs ingested, number of larvae entering the brain, and location and extent of larvae migration damage. This disease is rare in humans, but very serious if contracted
 - Symptoms include nausea, fatigue, loss of motor skills, damage to eyes and blindness. This disease can be FATAL

Safe for pets?

NO

What causes it?

 The roundworm is called Baylisascaris procyonis, found primarily in raccoons, but can infect more than 90 species of mammals and birds in North America





RINGWORM



Commonly infected wildlife



Is this animal infected?

- Infected animals have areas of thickened skin with hair loss on the head or legs
- Skin may be red
- Hair easily breaks away
- Lesions can be itchy



⇒ Can I get it?

- YES
 - By touching the skin and hair of infected animals

⇒ How bad can it get?



May require medical attention.

- Wear disposable gloves
- Wash hands
- Disinfect work space
- Avoid contact between affected skin/ hair and edible meat



• WARNING:

 Once infected, you can transmit ringworm to your family

Symptoms in humans

- Skin lesions are:
 - Red, circular, and spread outward
 - Vary from dry and scaly to moist and crusty
 - Often have a central healed area surrounded by a "ring" of infection
 - Can be itchy

Safe for pets?

NO

 Once infected, pets can be a source of infection to humans



What causes it?

• Fungi that grow in soil, on humans and animals (e.g., Microsporum canis,

NOTE: Some types of ringworm may be less contagious than others

SANDY FLESH (Myofibrogranuloma)



Commonly infected wildlife



- ⇒ Is this animal infected?
 - Fish flesh affected by this disease appear coarse and brown, similar to fish fillets that have been freezer burned



- ⇒ Can I get it?
 - NO
 - There is no known transfer to humans
- How bad can it get?



No known transfer to humans.

 Although there is no known link between myofibrogranuloma in fish and muscular dystrophy in humans, the cause of sandy flesh is not known, and it is recommended that you do not eat infected fish

Symptoms in humans

None known

Safe for pets?

- NO
 - Since the link between this disease and other animals is not understood, consumption by pets is not recommended

What causes it?

 Similar to muscular dystrophy in humans, the cause of this disease affecting muscle tissue is not known

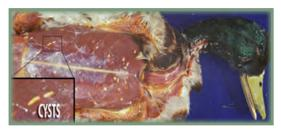
SARCOCYSTIS (Rice Breast)



Commonly infected wildlife



- Is this animal infected?
 - Affected birds have cream-colored cysts longer than they are wide in breast, heart and leg muscle
 - Cysts resemble rice grains and can be 1/4" long
 - Cysts feel gritty when cut with a knife



- Can I get it?
 - NO
- How bad can it get?



No known risk to humans.

 Scientists recommend that people and pets do not eat heavily infected meat



- Heavily-infected carcasses are unappetizing
- Parasites can be killed by cooking

Symptoms in humans

No known risk to humans

Safe for pets?

NOT RAW!

- Carnivores shed eggs in their feces, which then become infectious to birds
- Pets may play a role in transmission of sarcocystis to birds

What causes it?

- Protozoan parasite called Sarcocystis rileyi
- Sarcocystis is found around the world in many types of animals, including deer, moose, elk and domestic livestock



SARCOPTIC MANGE



Commonly infected wildlife





⇒ Is the animal infected?

- Infected animals show varying degrees of hair loss, usually on the legs and tail, but over most of the body in severe cases
- Some animals may have thickened skin
- Badly infected animals are in poor body condition
 - Animal may be weak and fearless of humans



Can I get it?

- YES, but the risk appears to be low
 Infections are rare and short-lived
- ⇒ How bad can it get?



Itchy, but rare and short lived; can be treated.

- Wear disposable gloves
- Disinfect work space after skinning/ handling infected animals
- Wash hands
- Wear long-sleeved clothing
- Shower and wash clothing after handling wildlife





Symptoms in humans

- Skin redness and rashes may be extremely irritating
- It can be treated seek medical attention to:
 - Ensure it is not human mange (which can be more difficult to treat)
 - Treat infection so you don't transmit it to your pets

Safe for pets?

- NO
 - This is a skin disease of pet dogs and wild canines
 - Mange can be transferred to pets from infected animals by direct contact

What causes it?

- Parasitic mites called Sarcoptes scabiei
- Mites are related to spiders and ticks



SEROMA (Hydrocyst)



○ Commonly infected wildlife



Is the animal infected?

- Yellow or reddish clear fluid under skin or within muscle
- Can be large (football-sized), and contain more than a gallon of fluid
 - Often present between front legs
 - Can cause animal difficulty in moving
 - Affected animals may be easier prey



Can I get it?

- NO
 - Seromas are NOT infectious
- How bad can it get?



No risk to humans.

- Trim away affected tissue it is unappetizing and should not be eaten
 - Once affected tissue has been trimmed away, the meat can be cooked and eaten
 - Any meat surrounding a seroma is safe to eat
- ALWAYS practice good hygiene by washing hands after handling any wild animal



Symptoms in humans

- None people are not at risk
- The fluid inside a seroma is not dangerous to human health

Safe for pets?

- Yes
 - After trimming away affected tissue

What causes it?

- Localized soft-tissue injury
 - Not caused by an infection
 - Does not contain "pus"
- Fluid (blood serum) seeps from tiny ruptured blood vessels in injured areas
 - Fluid accumulates, often under the skin, and drains away after some time



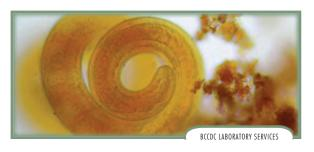
TRICHINELLOSIS



Commonly infected wildlife



- Is this animal infected?
 - Wild animals rarely show signs of disease
 - Always assume mountain lion and bear meat is infected



Can I get it?

- YES
 - By eating undercooked mountain lion or bear meat infected with the Trichinella worm
 - You cannot get it from an infected person

How bad can it get?



No symptoms or mild symptoms most common; can be fatal.

- DO NOT EAT RAW MEAT
- Kill the worms!
 - Cook meat thoroughly
 - Heat to at least to 165°F
- Worms are not killed by:
 - SmokingCuring
 - MicrowavingDrying
 - Freezing

⇒ Symptoms in humans

- Variable, but may include:
 - Nausea or vomiting
 Fatigue
 - DiarrheaFeverAching jointsEye swelling
 - Stomach painMuscle pain
- May be FATAL if worms interfere with the heart, diaphragm, lungs or brain
- Consult with your doctor if you have any of the above symptoms for up to eight weeks after eating mountain lion or wild bear meat

Safe for pets?

- NOT RAW!
 - Cook first



What causes it?

A roundworm called *Trichinella*, found in muscles of infected animals

TUBERCULOSIS



Commonly infected animals



Is this animal infected?

- This is a rare, slowly progressing disease
- Infected animals may have no signs or be in poor body condition
- Small, multiple, round, gritty lumps in lymph nodes and on lungs and rib cage are typical



⇒ Can I get it?

YES

- Inhaling bacteria from open wounds, fluids from the mouth and nose, or feces of an infected animal
- Directly through breaks in the skin (rare)

⇒ How bad can it get?



Gets worse with time; fatal if untreated.

 If you see multiple pale (tan or yellow) rounded lumps on lungs, rib cage or internal organs in bison or cervids:

STOP HANDLING THE ANIMAL

- Wash your hands
- Wear a proper filter mask
- Contact The North Dakota Game and Fish Department, or State Department of Health (numbers listed on back cover)



Symptoms in humans

- Depending on where lesions are located:
 - Lungs
 - Prolonged illness with fever, cough, night sweats, weight loss
 - Occasionally will cough up blood
 - Intestines
 - Stomach pain, diarrhea
- Symptoms get worse with time
- Untreated disease can be FATAL, seek medical attention
- Immunosuppressed people are at a higher risk

Safe for pets?

• NO

What causes it?

 Bacteria called Mycobacterium bovis in cattle, elk and deer and Mycobacterium avium in birds

TULAREMIA











CAUTION

Is this animal infected?

- Affected animals may outwardly appear in good body condition, yet are sick or near death
- An enlarged liver or spleen is common
- Tiny pale spots and thin white strands of material may be seen on organs

Can I get it?



YES

- Bites or scratches from infected wildlife
- Contact with meat, water, feces, urine or body parts of infected animals
- Breathing in dust from pelts and paws
- Can penetrate intact skin

How bad can it get?



- Take precautions, avoid tick bites!
 - Wear long-sleeved clothing
 - Use insect repellents
 - Inspect yourself for, and remove, all ticks
- Handle animals found dead near human water sources with caution and report to The North Dakota Game and Fish Department (numbers listed on back cover)
- When handling, dressing or skinning any wild animal:
 - Wear disposable gloves
 - Wash hands well afterward
- Cook beaver, hare and rabbit meat before eating it





Symptoms in humans

- Symptoms appear up to 14 days after infection:
 - Fever, headache, chills, muscle pain
 - Swollen, painful lymph nodes
 - Ulcer at site of tick bite or animal contact
- Other symptoms can occur but are rare
- Seek medical attention. CAN BE FATAL

Safe for pets?

- NOT RAW!
 - Dogs and cats can die from tularemia



What causes it?

• Bacteria called Francisella tularensis

10 TOP TIPS

Cook All Meat

- Thoroughly cook game meat and fish to the recommended temperature of 165°F.
- Never eat raw or undercooked meat
- CAUTION: Freezing, microwaving or smoking MAY NOT KILL all bacteria, viruses or parasites

Wash Your Hands With Warm Water

- Use soap and warm water:
 - After handling game and fish
 - After using the bathroom
 - Before eating or handling food

3. Drink Safe Water

- Pack it in, or
- · Boil it first, or
- Use an approved water purifier or filter

4. Safe Field Dressing

- Keep it **CLEAN, COOL AND SAFE** (page 52-53)
 - Protect meat from intestinal contents
 - Follow safe meat-handling practices

5. Outdoor Toilet

- Bury waste away from water
- Don't touch animal waste

6. Not Your Kill? Leave It Alone!

 Stay away from sick or dead animals AND contact The North Dakota Game and Fish Department or the State Department of Health (numbers listed on back cover). Avoid rodents where possible and use caution if trapping beavers or muskrats

7. Keep Bugs Off

- Wear long pants and long-sleeved shirts
- Wear light colored clothing
- Use insect repellents (with DEET)

8. First Aid

- Clean cuts or wounds with soap and warm water
- Consult your doctor, and explain that you had contact with wildlife

9. Play It Safe

- Wear reflective clothing
- Don't mix guns and alcohol
- Drive safely
- Use sunscreen

10. Not Feeling Well?

- Consult your doctor if you are ill and have recently eaten, or had contact with, wild animals or fish
- Tell your doctor about your recent activities with wildlife

SAFE FIELD DRESSING

Things that spoil meat

- Poor shot or arrow placement
- Improper field-dressing or careless butchering
- Dragging a dressed carcass
- Hanging or aging the carcass for too long
- High temperatures during aging

Why prevent meat spoilage?

- To reduce the risk of illness
- Properly dressed and aged meat tastes better

Keep it CLEAN – Prevent bacterial contamination

- Water, mud, soil and leaves carry bacteria
 - Butcher the animal in cleanest area possible
 - Keep the carcass covered when transporting
- Prevent bacterial-related spoilage:
 - Wash your hands with warm water
 - Always use clean equipment and knives
 - Avoid contact between clothes and carcass
 - Clothes can carry bacteria
 - Wash clothes when you get home
 - Wear disposable gloves
- Wash equipment that cuts into intestines or abscesses before continuing to butcher

 Before you butcher the carcass, clean off hair, dirt and other debris

Keep it COOL - Prevent bacterial growth

- Spoilage results from bacterial growth
- Spoilage and disease are affected by TIME AND TEMPERATURE
- Field dress and skin the animal as soon as possible – fur may protect the carcass, but can also prevent proper cooling!
- The warmer the temperature, the faster the bacterial growth

○ Keep it SAFE

- Protect meat from intestinal contents; they contain bacteria and parasites
- Wash knives frequently
 - Trim contaminated meat
 - Cook well
- Label meat packages with the date to:
 - Select specific cuts for cooking
 - Freeze for up to 12 months for best quality
- When in the kitchen or campsite:
 - Clean hands, cooking utensils and surfaces
 - Separate raw meat from ready-to-eat foods
 - Cook to recommended temperatures to kill bacteria, viruses and parasites
 - Refrigerate promptly to slow bacterial growth

FOOD-BORNE DISEASES

Fecal contamination

- Bacteria, viruses and parasites live and grow in the intestines of animals
- They can contaminate hands, meat and utensils and can cause illness if eaten
- This is sometimes called FOOD POISON-ING

Examples

- Salmonella
- E. coli
- Toxoplasmosis
- Campylobacter

→ How can I get sick?

- Eating raw or undercooked meat
- Improper food PREPARATION AND COOKING
- Contaminating cooked food with:
 - Raw or undercooked meat
 - Dirty hands and utensils
 - Dirty food preparation surfaces

Beware: Some food-borne diseases can be transmitted from person to person

Beware: Freezing may not kill all harmful bacteria, viruses or parasites

⇒ How can I protect myself?

- Cook meat to recommended temperatures
- Wash your hands with soap and water
 - After using the bathroom
 - After handling carcasses, live animals or their feces
 - Before eating or handling food
- Properly store meat
 - Refrigerate
 - Freeze when storage for more than two days is required
 - Thaw meat in the fridge and not on the counter
 - Cook in a clean area
- Scrub surfaces, utensils and cooking equipment with soap and warm water before and after food preparation

Sometimes > Not feeling well?

- Recognize common symptoms of foodborne disease:
 - Diarrhea
 - Nausea
 - Vomiting
 - Fever
 - Weakness
 - Stomach pain
- Contact your doctor if you become ill after eating raw or undercooked meat
- Tell your doctor what you hunted and ate

INSECT-BORNE DISEASES







⇒ Ticks/insects that can carry disease

Examples

- Lyme Disease
- Ehrlichiosis
- Babesiosis
- Rocky Mountain Spotted Fever (RMSF)
- West Nile Virus (WNv)

⇒ How can I get sick?

You get bitten by an infected tick, flea or mosquito

How bad can it get?

 Symptoms can range from mild illness to hospitalization or death

⇒ How can I protect myself?

- Prevent tick bites
 - Walk on cleared trails
 - Wear a hat, long sleeves and pants, and light-colored clothing
 - Tuck pant legs into socks or boots
 - Use insect repellents (with DEET) on clothing and exposed skin



- Inspect clothes, skin and pets for ticks
- Remove the whole tick by grasping as close to the tick's head as possible
- Slowly pull tick straight out
- Try not to squeeze the tick as you remove it
- Keep the tick, show it to your doctor

Beware: Mosquitoes are most active at dusk and dawn – take precautions!



⊃ Prevent MOSQUITO bites

- Wear light-colored, long-sleeved clothing
- Use insect repellents (with DEET)
 - NOTE: DEET may not be safe for infants and children

⊃ Not feeling well?

 Initial symptoms may be mild and include the following:

FeverChills

NauseaSweats

VomitingSore throat

- Headache - Cough

- Muscle pains - Rash

- Fatique

- More serious conditions can develop, and include the sudden onset of:
 - Chest pain
 - Muscle pain
 - Stomach pain
 - Loss of appetite and/or weight
- Consult your doctor if you have any of these symptoms up to two months after exposure to ticks, fleas or mosquitoes

WATER-BORNE DISEASES

Background

- Water (especially from streams, rivers, ponds and lakes) can contain harmful bacteria, viruses and parasites
- You may become ill after drinking water from these sources

Examples

- Beaver Fever (Giardiasis)
- Cryptosporidiosis

⇒ How can I get sick?

 Drinking water contaminated with animal or human feces

How can I protect myself?

- Bring safe or bottled water
- Boil all stream, river and lake water at a rolling boil for at least 10 minutes before using for:
 - Drinking
 - Preparing food
 - Brushing your teeth

Beware: Chemical disinfection and filters may not kill all bacteria, viruses or parasites

- Avoid swallowing water when swimming in streams, rivers and lakes
- Protect water sources:
 - Bury waste far away from any water

⊃ Not feeling well?

- Recognize common symptoms of waterborne disease:
 - Diarrhea
 - Nausea
 - Fatigue
 - Chills
- If you develop symptoms:
 - Drink plenty of safe water
 - Use oral rehydration salts
 - Contact your doctor as soon as possible
 - Tell your doctor that you may have swallowed contaminated water

Beware: Some water-borne diseases can be transmitted from person to person

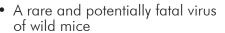
ADDITIONAL DISEASES

Abscesses

- Pus and bacteria-filled lumps found within animal tissues, usually during butchering
 - Most animals appear to be healthy
 - If there is only one abscess, trim away and discard affected meat
 - If multiple abscesses are found, it is safer not to eat the animal

NEVER cut into abscesses or eat meat containing abscesses

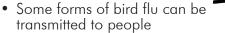
Hantavirus

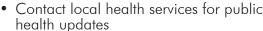




- You may contract it by breathing virus carried on dust particles from mouse feces, dried urine or nesting materials
 - Rodent-proof your home or cabin
 - Avoid contact with rodents and their feces
 - Wear a protective mask when working in enclosed spaces where rodents live

Bird Flu (Avian Influenza)





Wild birds can carry bird flu but rarely get sick

 Practice proper hygiene when butchering birds – wear gloves and wash hands

Avoid handling sick or dead wild birds


⇒ Filarial Worms (Dirofilaria)

 Long, white and slender roundworms found under the skin of black bears



- Black flies spread these worms to new hosts
- Although rare, people bitten by an infected black fly can become ill
- Worms in bears **DO NOT** infect people

Filarial worms may be seen during the butchering of bears – always cook bear meat



INDEX BY BACTERIA, DISEASE OR VIRUS

Anisakiasis (Fish Roundworm)	. 12	Lyme Disease	.56
Anisakis simplex	.13	Lymphocystis	.20
Anthrax	2	Lymphocystivirus	21
Avian Influenza (Bird Flu)		Mad Cow Disease (BSE)	7
BSE (Mad Cow Disease)		Microsporum canis	3.5
Babesiosis		Moose Measles	22
Bacillus anthracis	3	Mosquitoes56,	57
Baylisascaris procyonis (Raccoon	0	Mycobacterium avium	47
Roundworm)	30	Mycobacterium bovis	17
Beaver Fever (Giardiasis)		Myofibrogranuloma (Sandy Flesh)	26
Bird Flu (Avian Influenza)		Of (Carterian Eathern	. O U
		Orf (Contagious Ecthyma)	.24
CJD (Creutzfeldt-Jakob Disease)		Papillomas (Warts)	.20
Campylobacter		Papillomavirus virus	. 2 /
CWD (Chronic Wasting Disease)		Parapox virus	.25
Chronic Wasting Disease (CWD)	6	Plague	.28
Contagious Ecthyma (Orf)	.24	Rabies	.30
Creutzfeldt-Jakob Disease (CJD)		Raccoon Roundworm (Baylisascaris)	.32
Cryptosporidiosis	.58	Reoviridae	11
Culicoides		Rhabdoviridae Virus	.31
Diphyllobothriasis		Ringworm	.34
Diphyllobothrium	9	Rocky Mountain Spotted Fever	.56
Dirofilaria (Filarial Worm)	.61	Salmonella	.54
E-coli	.54	Sandy Flesh (Myofibrogranuloma)	.36
Echinococcus granulosus	.17	Sarcocystis	.38
Echinococcus multilocularis	.17	Sarcocystis rileyi	39
EHD (Epizootic Hemorrhagic Disease)	10	Sarcoptes scabiei	.41
Ehrlichiosis	.56	Sarcoptic Mange	.40
Epizootic Hemorrhagic Disease (EHD)		Scrapie	7
Fascioloides magna	1.5	Seroma (Hydrocyst)	42
Francisella tularensis		Taenia ovis krabbei	23
Filarial Worms (Dirofilaria)	61	Tapeworms	23
Fish Roundworm (Anisakiasis)	12	Toxoplasmosis	54
Food Poisoning		Trematodes	- 5
Giant Liver Fluke		Trichinella	
Giardiasis (Beaver Fever)		Trichinellosis	
Hantavirus		Trichophyton verrucosum	
Herring Worm		Tuberculosis	16
		Tularemia	
Hydatid Disease	10		
Hydrocyst (Seroma)	.42	Warts (Papillomas)	. 20
Leptospira	19	West Nile Virus	
Leptospirosis	.18	Yersinia pestis	27
8 1214 8789 1234 8789 1234 8789 1234 6789 1234			
8 1284 8789 1234 8789 1234 8789 1234 6789 1234 6789 1234	6789	1234 6788 1234 8788 1234 6789 1234 5788 123	4 8
10 11 12 13 14		5 16 17 18 19	

INDEX BY DISEASE	PAGE	ANIMALS AFFECTED	
Anthrax	2-3	Bison, Cervids	
Black Spot	4-5	Fish	
CWD	6-7	Cervids	
Diphyllobothriasis	8-9	Fish	
Epizootic Hemorrhagic Disease	10-11	Deer, Bighorn Sheep, Elk, Pronghorns	
Fish Roundworm	12-13	Fish	
Giant Liver Fluke	14-15	Cervids, Moose, Elk	
Hydatid Disease	16-17	Canines, Cervids	
Leptospirosis	18-19	Rodents, Raccoons, Deer, Beavers	
Lymphocystis	20-21	Fish	
Moose Measles	22-23	Cervids, Canines, Bears, Mountain Lions, Bighorn Sheep	
Orf	24-25	Bighorn Sheep, Goats	
Papillomas	26-27	Cervids, Any Mammal	
Plague	28-29	Fleas, Rodents, Squirrels, Bobcats/Lynx, Mink/Martens, Prairie Dogs	
Rabies	30-31	Bats, Any Mammal	
Raccoon Roundworm	32-33	Raccoons, Any Mammal	
Ringworm	34-35	Any Mammal	
Sandy Flesh	36-37	Fish	
Sarcocystis	38-39	Ducks, Geese, Birds	
Sarcoptic Mange	40-41	Canines, Any Mammal	
Seroma	42-43	Any Mammal	
Trichinellosis	44-45	Bears, Mountain Lions	
Tuberculosis	46-47	Cattle, Bison, Cervids, Birds	
Tularemia	48-49	Ticks, Beavers, Muskrats, Hare Rabbits	

